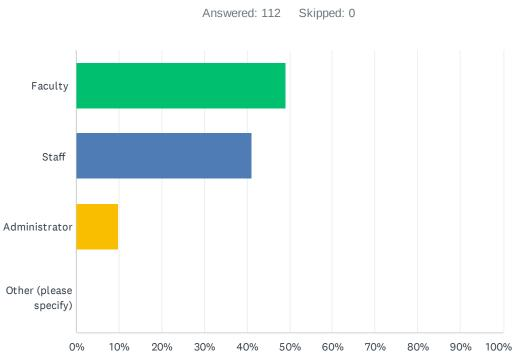


Q1 Which is your primary campus location?

ANSWER CHOICES	RESPONSES	
Main Campus, Moorhead	87.50%	98
Greenville Higher Education Center	4.46%	5
Greenwood Center	3.57%	4
Capps Center, Indianola	4.46%	5
Virtual/Online/Distance Education	0.00%	0
Dual Enrollment Partner School	0.00%	0
TOTAL		112

Q2 What is your primary role in connection with MDCC?



ER CHOICES RESPONSES	SWER CHOICES RESPONSES ulty 49.11%												
10.440/	ulty 49.11%		0%	10%	20%	30%	40%	50%	60%	70%	80%	90%	100%
	ulty 49.11%												
10.110/	ulty 49.11%	SWER CHOICES							F	RESPON	ISES		
											.010		
41.07%		Iministrator							9	.82%			

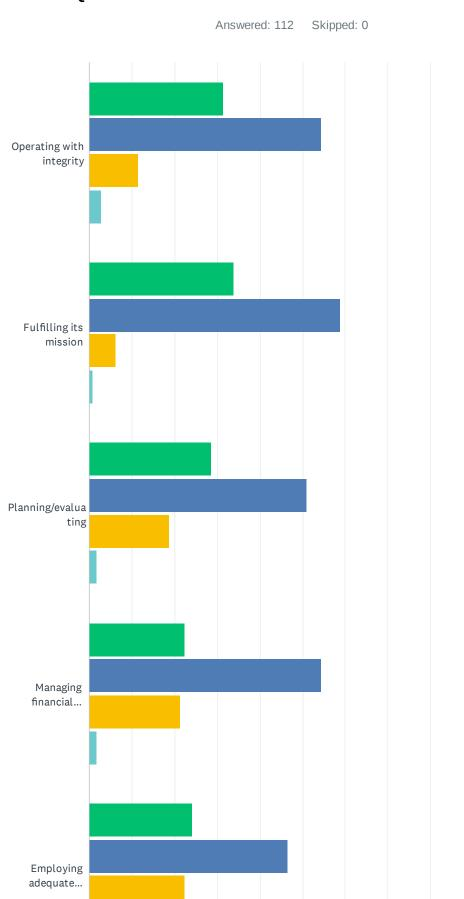
0.00%

0

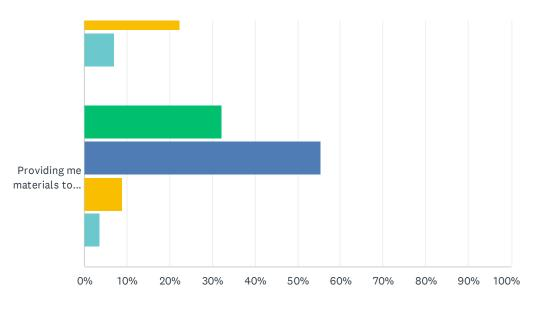
112

Other (please specify)

TOTAL



Q3 MDCC succeeds at each of the following:

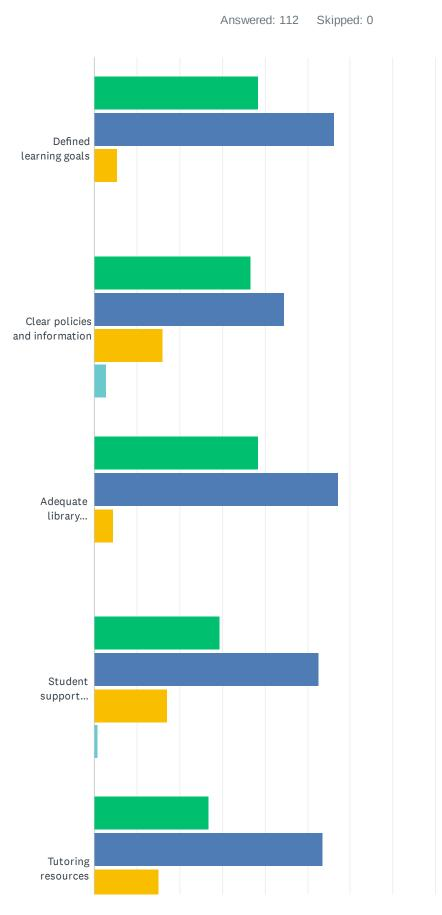


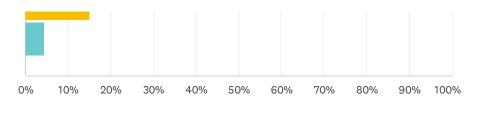
Strongly Ag... Agree Disagree

Strongly Di...

	STRONGLY AGREE	AGREE	DISAGREE	STRONGLY DISAGREE	TOTAL	WEIGHTED AVERAGE
Operating with integrity	31.25% 35	54.46% 61	11.61% 13	2.68% 3	112	4.00
Fulfilling its mission	33.93% 38	58.93% 66	6.25% 7	0.89% 1	112	4.19
Planning/evaluating	28.57% 32	50.89% 57	18.75% 21	1.79% 2	112	3.86
Managing financial resources	22.32% 25	54.46% 61	21.43% 24	1.79% 2	112	3.74
Employing adequate faculty/staff	24.11% 27	46.43% 52	22.32% 25	7.14% 8	112	3.58
Providing me materials to do my job	32.14% 36	55.36% 62	8.93% 10	3.57% 4	112	4.04

Q4 MDCC provides all students (regardless of campus) with the following:

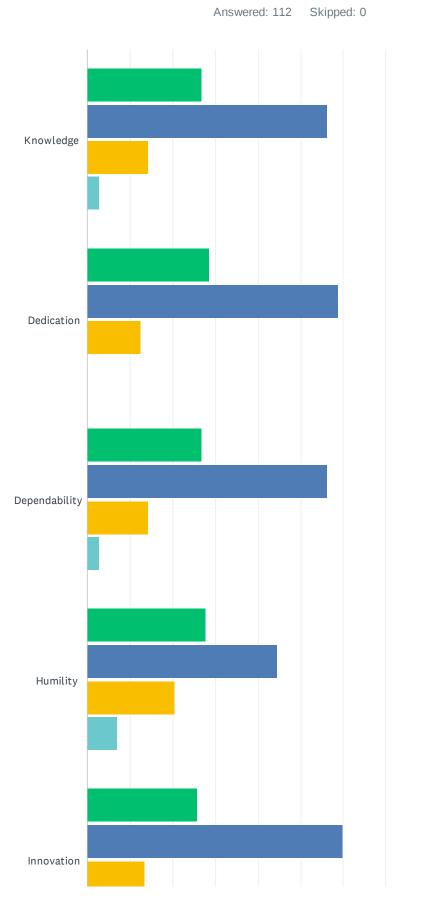


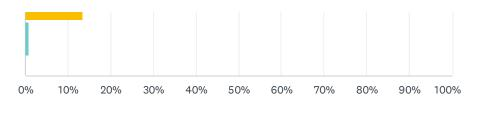


Strongly Ag... Agree Disagree Strongly Di...

	STRONGLY AGREE	AGREE	DISAGREE	STRONGLY DISAGREE	TOTAL	WEIGHTED AVERAGE
Defined learning goals	38.39%	56.25%	5.36%	0.00%		
	43	63	6	0	112	4.28
Clear policies and	36.61%	44.64%	16.07%	2.68%		
information	41	50	18	3	112	3.96
Adequate library resources	38.39%	57.14%	4.46%	0.00%		
	43	64	5	0	112	4.29
Student support services	29.46%	52.68%	16.96%	0.89%		
	33	59	19	1	112	3.93
Tutoring resources	26.79%	53.57%	15.18%	4.46%		
	30	60	17	5	112	3.83

Q5 MDCC's leadership team members model these qualities:

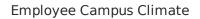


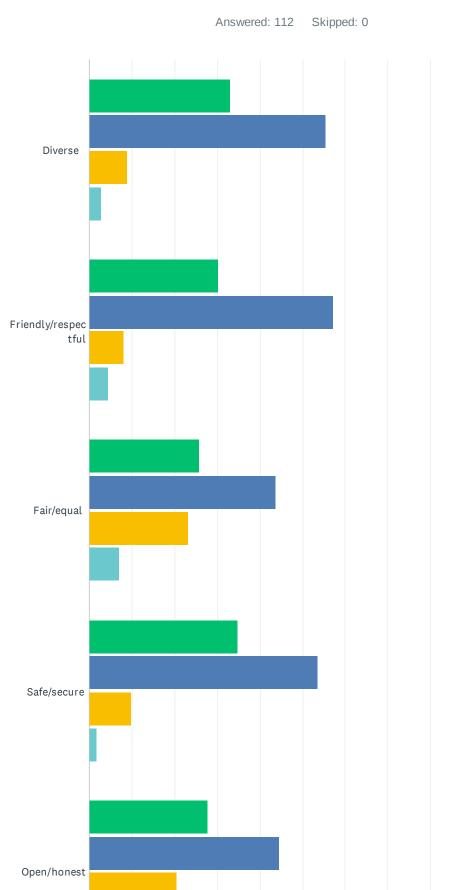


Strongly Di...

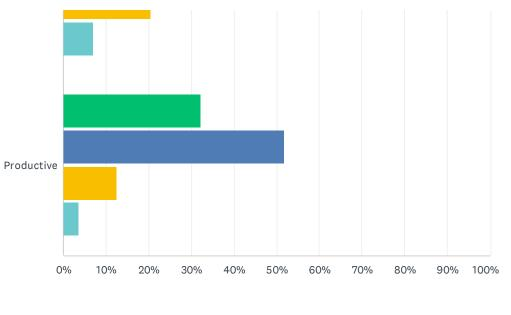
Strongly Ag... 📕 Agree 📃 Disagree

	STRONGLY AGREE	AGREE	DISAGREE	STRONGLY DISAGREE	TOTAL	WEIGHTED AVERAGE
Knowledge	26.79%	56.25%	14.29%	2.68%		
	30	63	16	3	112	3.90
Dedication	28.57%	58.93%	12.50%	0.00%		
	32	66	14	0	112	4.04
Dependability	26.79%	56.25%	14.29%	2.68%		
	30	63	16	3	112	3.90
Humility	27.68%	44.64%	20.54%	7.14%		
	31	50	23	8	112	3.65
Innovation	25.89%	59.82%	13.39%	0.89%		
	29	67	15	1	112	3.96





Q6 MDCC's work environment is . . .



📕 Strongly Ag... 📕 Agree 📒 Disagree 📒 S

Strongly Di...


	STRONGLY AGREE	AGREE	DISAGREE	STRONGLY DISAGREE	TOTAL	WEIGHTED AVERAGE
Diverse	33.04%	55.36%	8.93%	2.68%		
	37	62	10	3	112	4.07
Friendly/respectful	30.36%	57.14%	8.04%	4.46%		
	34	64	9	5	112	4.01
Fair/equal	25.89%	43.75%	23.21%	7.14%		
	29	49	26	8	112	3.58
Safe/secure	34.82%	53.57%	9.82%	1.79%		
	39	60	11	2	112	4.10
Open/honest	27.68%	44.64%	20.54%	7.14%		
	31	50	23	8	112	3.65
Productive	32.14%	51.79%	12.50%	3.57%		
	36	58	14	4	112	3.96

Q7 Is there anything else you would like us to know?

Answered: 35 Skipped: 77

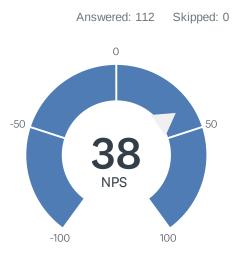
These confidential responses are on file in MDCC's office of institutional effectiveness.

Q8 How likely is it that you would recommend MDCC as a workplace to a friend?



DETRACTORS (0-6)	PASSIVES (7-8)	PROMOTERS (9-10)	NET PROMOTER® SCORE
36%	24%	40%	4
40	27	45	

Q9 How likely is it that you would recommend MDCC for education to a prospective student?



DETRACTORS (0-6)	PASSIVES (7-8)	PROMOTERS (9-10)	NET PROMOTER® SCORE
20%	22%	58%	38
22	25	65	