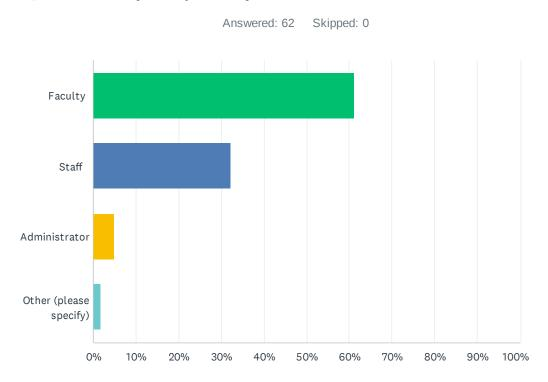
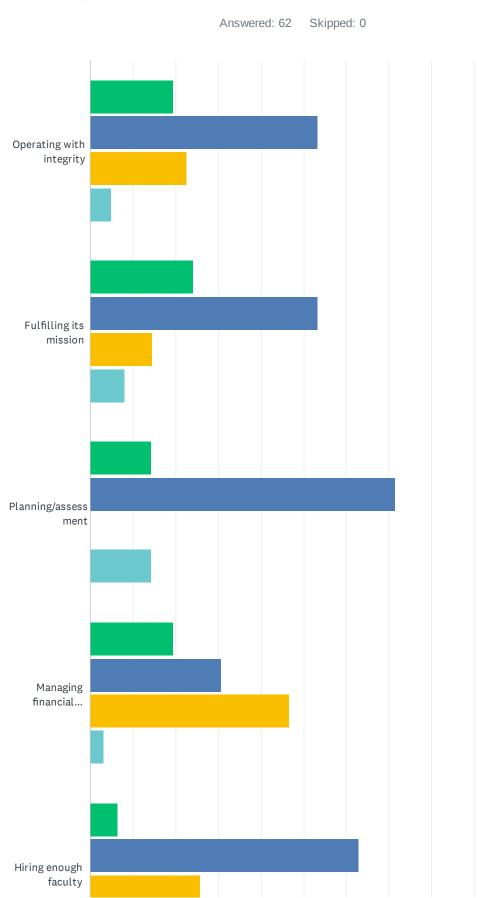


ANSWER CHOICES	RESPONSES	
Main Campus, Moorhead	91.94%	57
Greenville Higher Education Center	4.84%	3
Greenwood Center	0.00%	0
Capps Center, Indianola	3.23%	2
Virtual/Online/Distance Education	0.00%	0
Dual Enrollment Partner School	0.00%	0
TOTAL		62

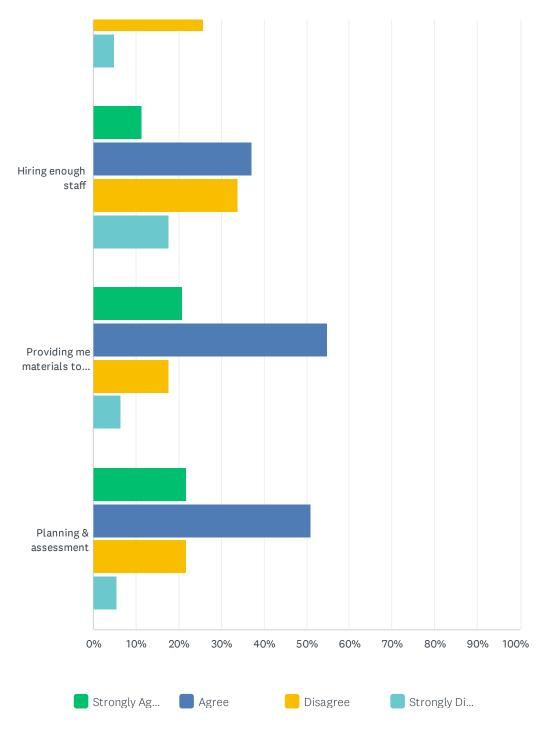
## Q2 What is your primary role in connection with MDCC?



ANSWER CHOICES	RESPONSES	
Faculty	61.29%	38
Staff	32.26%	20
Administrator	4.84%	3
Other (please specify)	1.61%	1
TOTAL		62

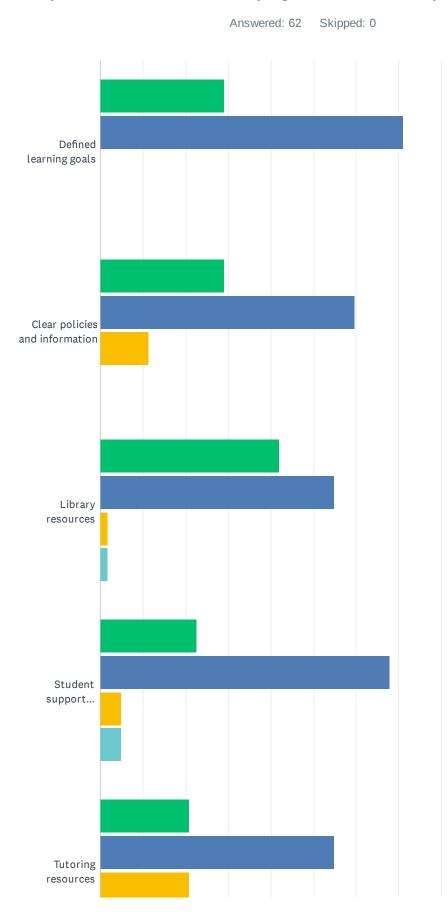


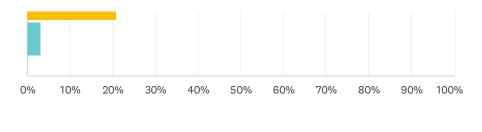
## Q3 MDCC succeeds at each of the following:



	STRONGLY AGREE	AGREE	DISAGREE	STRONGLY DISAGREE	TOTAL	WEIGHTED AVERAGE
Operating with integrity	19.35% 12	53.23% 33	22.58% 14	4.84% 3	62	3.60
Fulfilling its mission	24.19% 15	53.23% 33	14.52% 9	8.06% 5	62	3.71
Planning/assessment	14.29% 1	71.43% 5	0.00% 0	14.29% 1	7	3.71
Managing financial resources	19.35% 12	30.65% 19	46.77% 29	3.23% 2	62	3.16
Hiring enough faculty	6.45% 4	62.90% 39	25.81% 16	4.84% 3	62	3.40
Hiring enough staff	11.29% 7	37.10% 23	33.87% 21	17.74% 11	62	2.90
Providing me materials to do my job	20.97% 13	54.84% 34	17.74% 11	6.45% 4	62	3.66
Planning & assessment	21.82% 12	50.91% 28	21.82% 12	5.45% 3	55	3.62

### Q4 MDCC provides all students (regardless of campus) with the following:

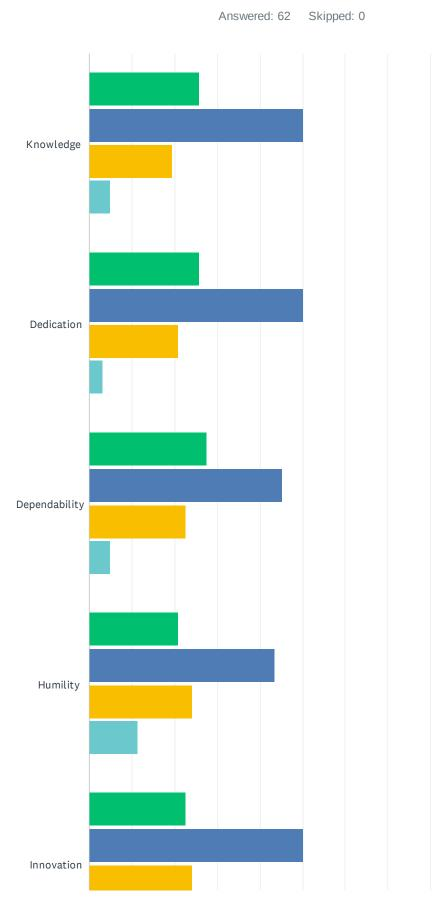


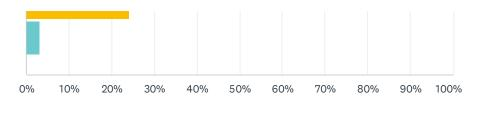


Strongly Ag... Agree Disagree Strongly Di...

	STRONGLY AGREE	AGREE	DISAGREE	STRONGLY DISAGREE	TOTAL	WEIGHTED AVERAGE
Defined learning goals	29.03%	70.97%	0.00%	0.00%		
	18	44	0	0	62	4.29
Clear policies and	29.03%	59.68%	11.29%	0.00%		
information	18	37	7	0	62	4.06
Library resources	41.94%	54.84%	1.61%	1.61%		
	26	34	1	1	62	4.34
Student support services	22.58%	67.74%	4.84%	4.84%		
	14	42	3	3	62	3.98
Tutoring resources	20.97%	54.84%	20.97%	3.23%		
-	13	34	13	2	62	3.69

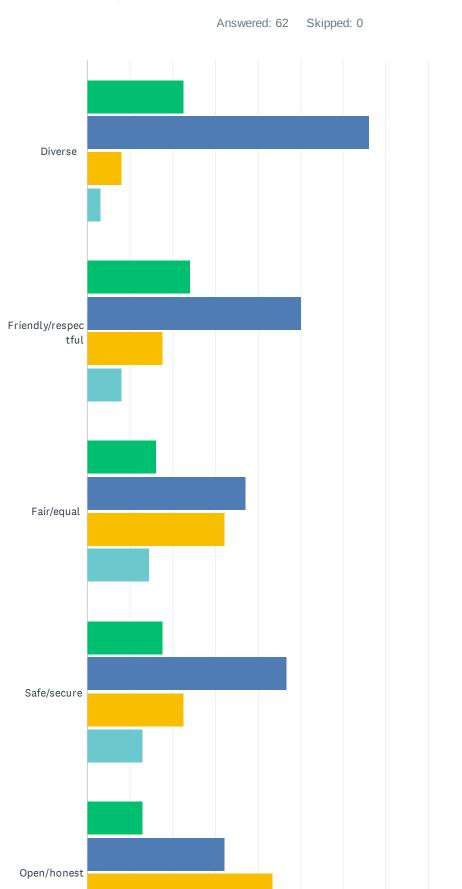
## Q5 MDCC's leadership team members model these qualities:



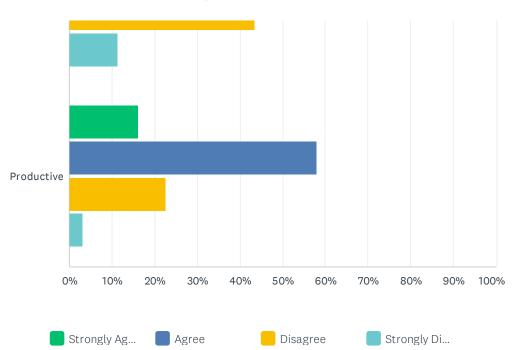


Strongly Ag... Agree Disagree Strongly Di...

	STRONGLY AGREE	AGREE	DISAGREE	STRONGLY DISAGREE	TOTAL	WEIGHTED AVERAGE
Knowledge	25.81%	50.00%	19.35% 12	4.84%	62	3.73
	16	31	12	3	62	3.73
Dedication	25.81%	50.00%	20.97%	3.23%		
	16	31	13	2	62	3.74
Dependability	27.42%	45.16%	22.58%	4.84%		
	17	28	14	3	62	3.68
Humility	20.97%	43.55%	24.19%	11.29%		
	13	27	15	7	62	3.39
Innovation	22.58%	50.00%	24.19%	3.23%		
	14	31	15	2	62	3.65



## Q6 MDCC's work environment is . . .



	STRONGLY AGREE	AGREE	DISAGREE	STRONGLY DISAGREE	TOTAL	WEIGHTED AVERAGE
Diverse	22.58%	66.13%	8.06%	3.23%		
	14	41	5	2	62	3.97
Friendly/respectful	24.19%	50.00%	17.74%	8.06%		
	15	31	11	5	62	3.65
Fair/equal	16.13%	37.10%	32.26%	14.52%		
	10	23	20	9	62	3.08
Safe/secure	17.74%	46.77%	22.58%	12.90%		
	11	29	14	8	62	3.34
Open/honest	12.90%	32.26%	43.55%	11.29%		
	8	20	27	7	62	2.92
Productive	16.13%	58.06%	22.58%	3.23%		
	10	36	14	2	62	3.61

## Q7 Is there anything else you would like us to know?


Answered: 25 Skipped: 37

## Q8 How likely is it that you would recommend MDCC as a workplace to a friend?



DETRACTORS (0-6)	PASSIVES (7-8)	PROMOTERS (9-10)	NET PROMOTER® SCORE
52%	27%	21%	-31
32	17	13	

# Q9 How likely is it that you would recommend MDCC for education to a prospective student?



DETRACTORS (0-6)	PASSIVES (7-8)	PROMOTERS (9-10)	NET PROMOTER® SCORE
31%	29%	40%	10
19	18	25	