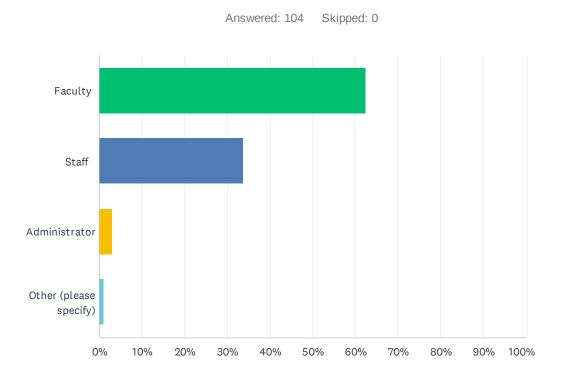


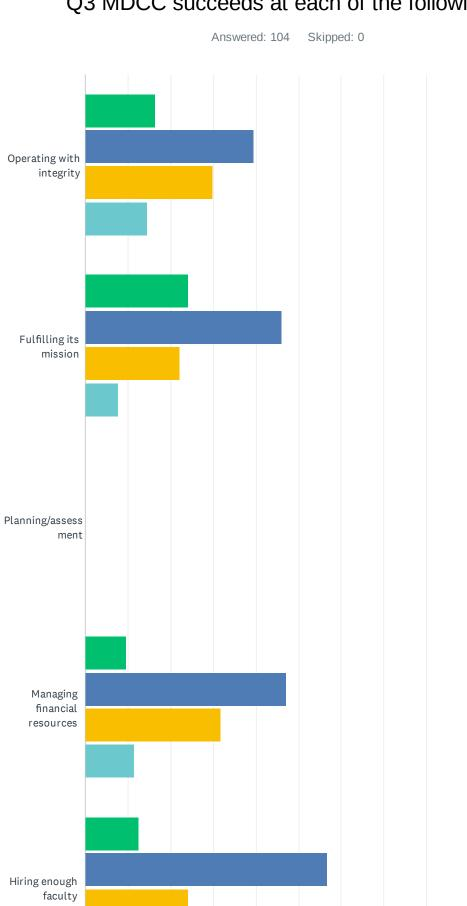
Q1 Which is your primary campus location?

ANSWER CHOICES	RESPONSES	
Main Campus, Moorhead	84.62%	88
Greenville Higher Education Center	7.69%	8
Greenwood Center	6.73%	7
Capps Center, Indianola	0.00%	0
Virtual/Online/Distance Education	0.96%	1
Dual Enrollment Partner School	0.00%	0
TOTAL		104

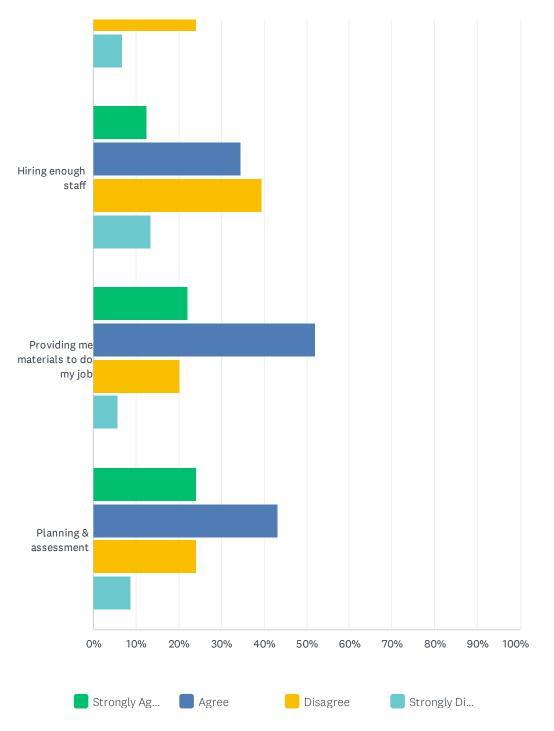
Q2 What is your primary role in connection with MDCC?



ANSWER CHOICES	RESPONSES	
Faculty	62.50%	65
Staff	33.65%	35
Administrator	2.88%	3
Other (please specify)	0.96%	1
TOTAL		104

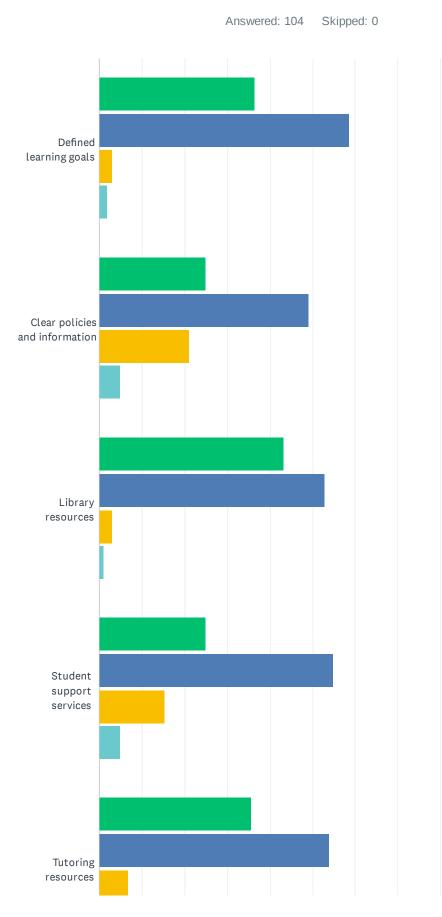


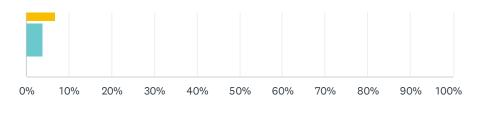
Q3 MDCC succeeds at each of the following:



	STRONGLY AGREE	AGREE	DISAGREE	STRONGLY DISAGREE	TOTAL	WEIGHTED AVERAGE
Operating with integrity	16.35% 17	39.42% 41	29.81% 31	14.42% 15	104	3.13
Fulfilling its mission	24.04% 25	46.15% 48	22.12% 23	7.69% 8	104	3.57
Planning/assessment	0.00% 0	0.00% 0	0.00% 0	0.00% 0	0	0.00
Managing financial resources	9.62% 10	47.12% 49	31.73% 33	11.54% 12	104	3.12
Hiring enough faculty	12.50% 13	56.73% 59	24.04% 25	6.73% 7	104	3.44
Hiring enough staff	12.50% 13	34.62% 36	39.42% 41	13.46% 14	104	2.93
Providing me materials to do my job	22.12% 23	51.92% 54	20.19% 21	5.77% 6	104	3.64
Planning & assessment	24.04% 25	43.27% 45	24.04% 25	8.65% 9	104	3.50

Q4 MDCC provides all students (regardless of campus) with the following:

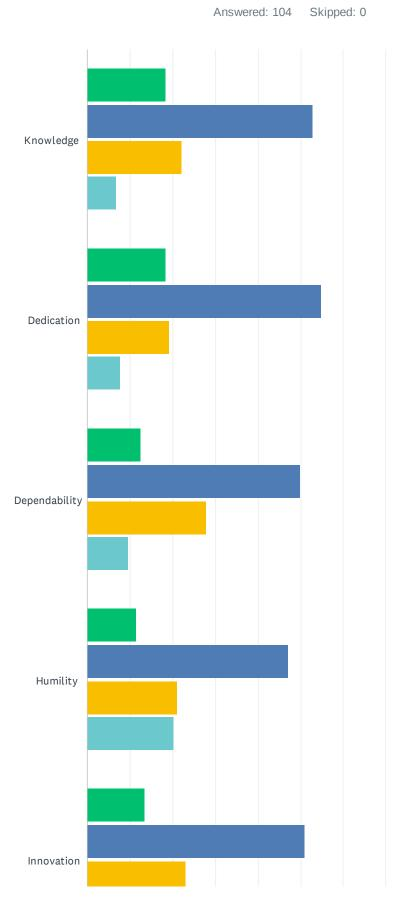


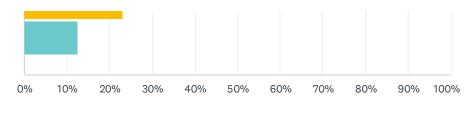


Strongly Ag... Agree Disagree Strongly Di...

	STRONGLY AGREE	AGREE	DISAGREE	STRONGLY DISAGREE	TOTAL	WEIGHTED AVERAGE
Defined learning goals	36.54% 38	58.65% 61	2.88% 3	1.92% 2	104	4.25
Clear policies and information	25.00% 26	49.04% 51	21.15% 22	4.81% 5	104	3.68
Library resources	43.27% 45	52.88% 55	2.88% 3	0.96% 1	104	4.35
Student support services	25.00% 26	54.81% 57	15.38% 16	4.81% 5	104	3.80
Tutoring resources	35.58% 37	53.85% 56	6.73% 7	3.85% 4	104	4.11

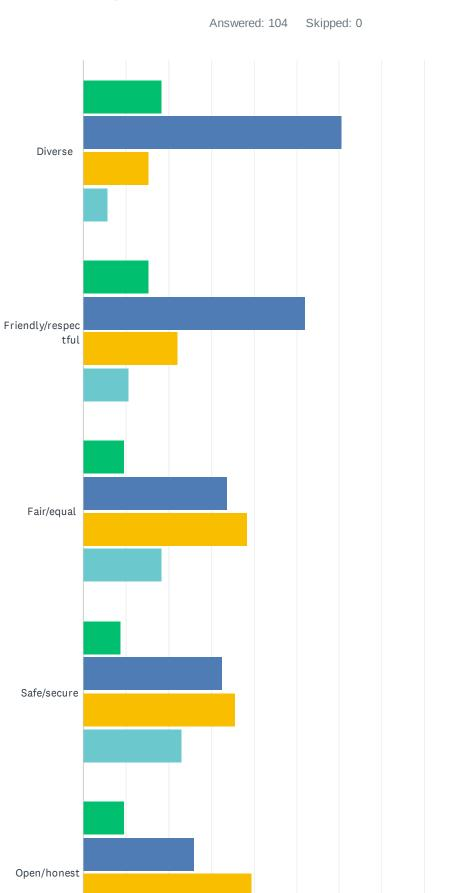
Q5 MDCC's leadership team members model these qualities:



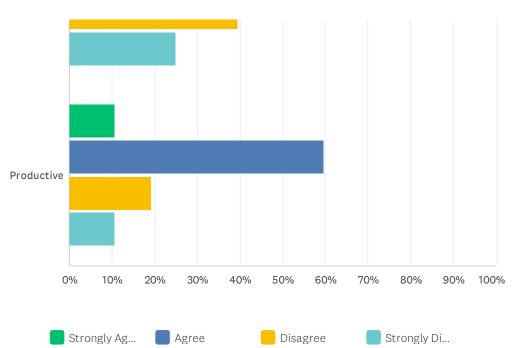


Strongly Ag... Agree Disagree Strongly Di...

	STRONGLY AGREE	AGREE	DISAGREE	STRONGLY DISAGREE	TOTAL	WEIGHTED AVERAGE
Knowledge	18.27%	52.88%	22.12%	6.73%		
	19	55	23	7	104	3.54
Dedication	18.27%	54.81%	19.23%	7.69%		
	19	57	20	8	104	3.57
Dependability	12.50%	50.00%	27.88%	9.62%		
	13	52	29	10	104	3.28
Humility	11.54%	47.12%	21.15%	20.19%		
	12	49	22	21	104	3.09
Innovation	13.46%	50.96%	23.08%	12.50%		
	14	53	24	13	104	3.30



Q6 MDCC's work environment is . . .




	STRONGLY AGREE	AGREE	DISAGREE	STRONGLY DISAGREE	TOTAL	WEIGHTED AVERAGE
Diverse	18.27%	60.58%	15.38%	5.77%		
	19	63	16	6	104	3.70
Friendly/respectful	15.38%	51.92%	22.12%	10.58%		
	16	54	23	11	104	3.39
Fair/equal	9.62%	33.65%	38.46%	18.27%		
	10	35	40	19	104	2.78
Safe/secure	8.65%	32.69%	35.58%	23.08%		
	9	34	37	24	104	2.68
Open/honest	9.62%	25.96%	39.42%	25.00%		
	10	27	41	26	104	2.56
Productive	10.58%	59.62%	19.23%	10.58%		
	11	62	20	11	104	3.40

Q7 Is there anything else you would like us to know?

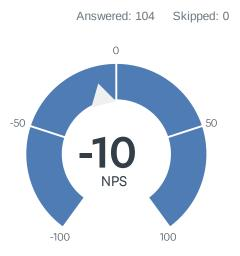
Answered: 46 Skipped: 58

Q8 How likely is it that you would recommend MDCC as a workplace to a friend?



DETRACTORS (0-6)	PASSIVES (7-8)	PROMOTERS (9-10)	NET PROMOTER® SCORE
58%	20%	22%	-36
60	21	23	

Q9 How likely is it that you would recommend MDCC for education to a prospective student?



DETRACTORS (0-6)	PASSIVES (7-8)	PROMOTERS (9-10)	NET PROMOTER® SCORE
43%	23%	34%	-10
45	24	35	